

SANDVIK 2RK65™ TUBE AND PIPE, SEAMLESS

DATASHEET

Sandvik 2RK65™ is a high-alloy austenitic stainless steel intended for use under severe corrosive conditions within the process industry. The grade is characterized by:

- Very good resistance to attacks in acidic environments, e.g. sulfuric, phosphoric and acetic acid
- Very good resistance to pitting in neutral chloride-bearing solutions
- Much better resistance to crevice corrosion than steels of the ASTM 304 and ASTM 316 types
- Very good resistance to stress corrosion cracking
- Good weldability

STANDARDS

- ASTM: '904L'

- UNS: N08904

- ISO: 4539-089-04-I

- EN Number: 1.4539

- EN Name:X1NiCrMoCu25-20-5

Product standards

- ASTM A213 (seamless/welded tube)
- ASTM A269 (seamless/welded tube)
- ASTM A312 (seamless/welded pipe)
- ASTM A240 (plate and sheet)
- ASTM A276, A479, A484 (bar)
- ASTM B677 (seamless tube and pipe)
- EN 10216-5 (seamless tube and pipe)

Approvals

- Approved for use in ASME Boiler and Pressure Vessel Code section VIII, div. 1 construction
- VdTÜV-Werkstoffblatt 421 (Austenitischer Walz-und Schmiedestahl)

CHEMICAL COMPOSITION (NOMINAL) %

Chemical composition (nominal) %

C	Si	Mn	P 34.	3 ¹ S ¹ S ¹ S ¹ 3 ¹	Cr Ni	Mo Cı	u san san
≤0.020	0.5	1.8	≤0.025	≤0.015	20 25	4.5 1.	5

FORMS OF SUPPLY

Seamless tube and pipe are supplied in dimension up to 230 mm (9.1 in.) outside diameter in the solution annealed and white-pickled condition or in the bright-annealed condition.

Tubes can be bent according to customer drawings and, on request, annealed after bending.

Fittings

90 deg. bends are manufactured as standard in Sandvik 2RK65™ according to ANSI B16.9 and, where applicable, ASTM A403. Flanges are made as standard to ANSI B16.5 in the form of slip-on flanges (class 150) and weld neck flanges (class 300), and to relevant sections of ASTM A182. Fittings can be manufactured to other standards by agreement. Other types of fittings such as reducers, tees and couplings can also be supplied on request.

Other products forms

- Welded tube and pipe
- Strip, annealed or cold-rolled to different degrees of hardness
- Wire, drawn or ground
- Bar steel
- Plate and sheet
- Forged tube-sheets
- Welding consumables

MECHANICAL PROPERTIES

The following figures apply to material in the solution annealed condition. Tube and pipe with thickness above 20 mm (0.79 in.) may have slightly lower values.

Metric units, at 20°C

Proof strength	Tensile strength	Elong.	Hardness
Rp0.2a) Rp1.0a)	Rm	Ab) A2"	Vickers
MPa MPa	MPa	% %	AND SHIPPE SHIPPE SHIPPE SHIPPE
gent state state of the state o		of James James James James James James	approx.
≥230 ≥250	520-720	≥35c) ≥35	f 160 f gf gf

¹ MPa = 1 N/mm²

Imperial units, at 68°F

	Prod	of st	ren	gth	and the second				Ten	sile	stre	eng	th				Elon	g.					Hardnes	ss			
Stel	Rp0.2	2a)	S. Karling's	Start's	Rp1.	()a)	Sand transm	3 halfred	Rm	S. Mark	i gala	@Kellin	Siterings	@YarTugi	Start lege	Street Page	Ab)	Staffed!	Stales.	A2"	@Kealings	Skelfage.	Vickers	G Fee Tres steel	S. Keef Ing and	3 Keefing are	a de la companya de l
STOR	ksi	@Kelling!	Startus	S. Tar Tr	ksi	@Kelings"	Staffin P	Staffish	ksi	Sept.	Staffer	Stratus	Shring	Startus	Staffin	SilverInge	%	Staffer	Station	Stre Trees	Status	Stellie	Staffing Staffing	Steffer .	S. Keel Indo	S. Kerlinson	S (vi
Traff	Jeffen Steffen	Staffins	Stelve	Staff"	Staling	Status	Per l'in	311	Series .	Status	Steller.	a Staling	Station	Startes	Status	Steller	Steeling Steeling	Staffed.	States.	Stalina	Status	Stelles.	approx.	Status.	Steller	Status	Shi
Sites	≥33	State.	State.	Staff"	≥36	Staffer	Start .	and it is	75-	104	. State	Strating	State.	State	Street and	Stelm.	≥ 35 c	State.	Straft.	≥35	5 Salvatina	Skaller.	160	Cife from	Stration	Statement	Silver

a) Rp0.2 and Rp1.0 correspond to 0.2% offset and 1.0% offset yield strength, respectively. Based on L0 = $5.65 \, \Gamma$ S0 where L0 is the original gauge length and S0 the original cross-section area.

Impact strength

Due to its austenitic microstructure, Sandvik 2RK65™ has very good impact strength both at room temperature and at cryogenic temperatures.

Tests have demonstrated that the steel fulfils the requirements (60 J (44 ft-lb) at -196∘C (-320∘F)) according to the European standards EN 13445-2 (UFPV-2) and EN 10216-5.

c) NFA 49-217 with min 40% can be fulfilled.

At high temperatures

The steel should not be exposed to temperatures above about 550°C (1020°F) for prolonged periods, since this leads to precipitation of intermetallic phases, which can have an adverse effect on both the mechanical properties and the corrosion resistance of the steel.

Metric units

Temp	oera	atur	е	r seefings	at teather	ari Vering			or testing	part Seafing	and Section	. Teefine	Pro	of st	reng	ıth	* Testing and	Set Transfer	es production and the	Transfer Staffer	And to Track	ar taling	ari Teeline ar	er trefiter	g d
Aratin Arthurin	Treffed and	a the fire of	i Tarlingii	a testina	il Kafina'	and Si Kee Tree!	and the first	or The Finds	or The line	and a Realing	e de la companya della companya de la companya della companya dell	per Staffe	Rp0	.2	per Traffe	and a the first	Z. Kee Tray word	The free out of the f	Rp1.0	Transier State	get attention	and a startage	er alfreday	ar artestuse	e) e)
°C	The Tree sign	Safe Tree of	i Sikelingii	r Steller	ar Skelfer	eri Satesfiresi	er Staffer	eri Thefine	or Status	of the first	ari State	arri Strefte	MPa	a" state	gent Strafted	and Shaffes Mil	Status	Stalina in Stal	MPa		The state of	of Status	of teller	ol Skefinge	a St
delineral Statement	& Teal today	Strafting of	i Glaffigi	si Stationi	si Tellosi	er Staffas	STATUS.	ari Terfusi	or Status	Status.	or States	Steffet	min	rateria Strater	greet Status	Skaftes He	States	Sketnorm Sket	min.	Seat of	ari Stration	or Status	ar Straften	er Breifinge	a 31
100	S. Yeal industry	Stalla "	. Statuari	Station	S. Feeling's	Staffag.	STaffrai	Status.	ar Status	Stalin's	Steel West	Je Teel me	176	Notes States	yen Stains	J. G. Walland	Start Industry	Status Stat	205	ing the state of t	Street Profession	Station.	an Steeling of	Stelles.	ر عال
200	3. Keeling on	Shelman	Gifar Trays	Station	Staffer	Station	3 testing.	Stering	Status	Steffer	Stein	Staffet .	155	Staffer Staffer	Stafe.	G. Waling	Station	State of the	185	Charles Charles	Station	States	Stelling	- Steeling	
300	3 Tee Trade	Sheline	Station	States	Stafina	Steffer	Status	Stering	States	Stelle,	Steff	Steffe	136	State	Skelin's	Shaffina .	Sheller		165	The state of the s	Station	Status	Steller	Steeling.	
400	3 traffer	Shelm	Staller	Straffer	Staffer	States	- Stales	Shelin	Strating	Straft.	State	Skein	125	Stelle.	Stale.	Shaffan		Statement State	155	V	Strive	States	Skelm	Shelm	31

Imperial units

Temperature	Proof strength	
	Rp0.2	Rp1.0
	ksi	ksi
	min.	min.
200	26.1	30.3
400	22.4	26.7
600	19.5	23.7
700	18.6	22.9 / / / / / /

PHYSICAL PROPERTIES

Density: 8.0 g/cm3, 0.29 lb/in3

Thermal conductivity

Temperature, °C	W/(m°C)	Temperature, °F	Btu/(ft h °F)
20	12	68	
100	14	200	
200	16	400	and the state of t
300	18	600	10.5
400	20 , // , //	800 6 6 6	
500 / / /	22,500 3,500 3,500 3	1000 / / /	3 m 3 m 4 3 m 4 3 m 4 5 m 5 m 6 m 5 m 6 m 5 m 6 m 5 m 6 m 5 m 6 m 5 m 6 m 5 m 6 m 5 m 6 m 5 m 6 m 5 m 6 m 5 m 6 m 5 m 6 m 5 m 6 m 5 m 6 m 6
600	30 23 30 25 30 30 30 30 30 30 30 30 30 30 30 30 30	1200 % % % %	Jan Jan 14 Jan Jan Jan Jan Jan Jan Jan Jan
700 3000 3000 3000 3000 3000	3 25 mm 3 mm 3 mm 3	1300 5	st st 14.5 st st st st st

Specific heat capacity

Sitest	Tem	per	atur	e,°C	Satural Control	Strafted	Staffer	Skafins	Stall.	Strive and	J/(kg℃	()	Shifter	Tempe	ratur	e, °F	THE STATE	Stoffer S	ation St	Btu/(lb °F)	offer Steffer	Stratus Str
Stall	20	Shelm	Straffing.	Steller.	a Staling	er Stalle	ot of the first	State.	of Stell	460	Stall man	C. Keel Inc.	Shifter	et Shell	68	State.	Skaling Sk	Stell.	Stoffm S	all and the	0.11	ating Stating	Steller Ste
(3) Trail	100	Stellar	State of	Stella.	N Strain	Stella.	Stelan	Stelan.	Steel.	485	Stales.	C. Kerling.	String	el Shelle	200	Stellar.	Sterling St.	Mary Strategy	State S	ative St	0.12	all States	Strange Str

Specific heat capacity

Temperature, °C	J/(kg ℃)	Temperature, °F	Btu/(lb °F)
200	515	400	0.12
300	545	600	0.13
400	570	800	0.14
500	590	1000	0.14
600	605	1200	0.15
700	615	1300	0.15

Thermal expansion1)

Temperature, °C	Per °C	Temperature, ℉	Per °F
30-100	15.5	86-200	8.5
30-200	16/	86-400	9
30-300	16.5	86-600	9 " Jahren Jahren Jahren J
30-400	17, de 1, de	86-800	9.5 state state state s
30-500	J. 17 J. J. J.	86-1000	9.5
30-600	17.5	86-1200	9.5
30-700	17.5	86-1300	10 30 30 30 30

¹⁾ Mean values in temperature ranges (x10-6)

Resistivity

Temperature, °C	μΩm	Temperature, °F	# J J J J J μΩin./
20 34 34 34 34 34 34	0.94	68	37.0
100	0.99	200	38.8
200	1.07	400	42.2
300	1.13	600	44.6
400	1.15	800	45.5
500	1.17	1000	45.8
600	1.15	1200	45.9
700	1.18	1300	46.5

Modulus of elasticity1)

Tem	per	atur	e, °(الم		1	er e		Marin Staff			MPa		Temp	erat	ure,	°F						ksi		
20	@Kellus'	Status	Staffer.	Shelf of	ST OF THE	ar Stad	de l'	3 hell	of fall	of tells	ojte ^ć	195	Street now	68	Stre fred	Straffer	Glatin's	States	Steffer.	G kelles	3 ha Tina s	Staffer	Station Station	Stefner	28.5
100	@Kelling"	Skelne	Skelve	Shell's	Sid	Staff	Strat.	Shell's	J. Straft	Staff	STr.	190	Stre Tree or	200	Skelns	Straffed	Straffing.	Station	Straffer.	Straffed.	Skaling	Skafra	Staling Staling	Status	27.5
200	@Kellus	Stafns.	Status.	Straffed Straffed	G Traff	Strat"	Shell	Staff"	Straft's	Stale.	STA	182	Stratus	400	Status.	Strafted .	Skaline.	Station	Straffer.	of Chains	Stelles.	Skefins	Station States	Steller.	26.5
300	@Kelling	Skeling	Stratus.	Steff.	Staff	Strate	Skel.	and Shelf	Client's	Stall.	Jan Silvi	174	State	600	Steet Inc.	Strating	Strating	Station.	Steating.	Trains	Skeling	Skales	25	Skating	States 3
400	S. Keiling	Stratus	String.	Stale.	STeel Steel	Steel	arm Strat	Shell	Strand	Strati	Str.	166	Shelm	800	Steine	Strain.	Strange	or State	Stell of	Steine	Steller	or States	24	States	States 3
500	State .	State A	Strate.	State	STAR.	Street Street	Sheri	5 Tark	Street, Street	STATE	Silve Jeri	158	Street	1000	Steff	Street.	State.	Street.	STreft	G feet	State of	Stort .	Strill Strill	Street.	22.5

^{1) (}x103)

CORROSION RESISTANCE

General corrosion

The steel was originally developed for use in sulfuric acid. Its good resistance is achieved by virtue of a high molybdenum content and alloying with copper. Figure 1 is an isocorrosion diagram for Sandvik 2RK65™, Sanicro® 28 and ASTM 316L in deaerated sulfuric acid.

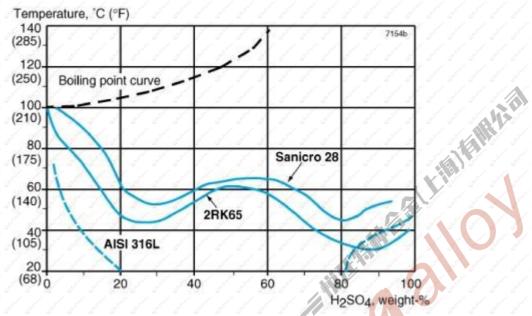


Figure 1. Isocorrosion diagram for Sandvik 2RK65, Sanicro 28 and ASTM 316L in deaerated sulfuric acid at a corrosion rate of 0.1 mm/year (4 mpy) in stagnant solution.

Figure 2 shows the isocorrosion diagram for the above steels but in naturally aerated sulfuric acid.

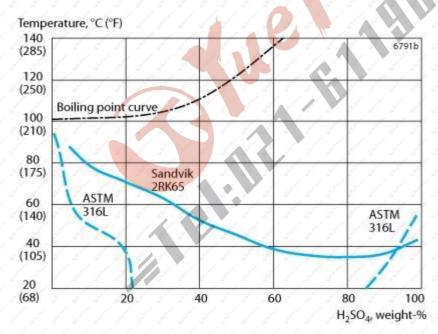


Figure 2. Isocorrosion diagram 0.1 mm/year (4 mpy) for Sandvik 2RK65 and ASTM 316L in naturally aerated sulfuric acid of chemical purity.

Technical phosphoric acid manufactured by means of the 'wet' method contains varying amounts of impurities from the starting material, the phosphate rock. The most dangerous of these impurities are chlorides, Cl-, and

fluorides in free form, F. Sandvik 2RK65 has been used with success in many applications in phosphoric acid plants and for the handling of technical acid. However, for the severest corrosion conditions, Sanicro® 28, which was developed especially for phosphoric acid applications, provides superior corrosion resistance.

In pure acetic acid, both Sandvik 2RK65[™] and ASTM 316L are completely resistant at all temperatures and concentrations at atmospheric pressure. At elevated temperatures and pressures, however, ASTM 316L will corrode while Sandvik 2RK65[™] will remain resistant. Experience from acetic acid production has shown that acetic acid contaminated with formic acid is always corrosive. In acid of this kind, Sandvik 2RK65 is far more resistant than ASTM 316L, see table 1 below. Practical operating experience has confirmed the superiority of Sandvik 2RK65[™] to ASTM 317L as well.

In formic acid, high-alloy Sandvik 2RK65™ shows better resistance than conventional steels of the ASTM 316L type, see Figure 3. In oxalic acid Sandvik 2RK65™ shows better performance than ASTM 316L, see Figure 4. 2RK65 is resistant (corrosion rate <0.1 mm/year) in lactic acid at all concentrations at temperatures up to or slightly below the boiling point at atmospheric pressure. This means a corrosion resistance similar to or slightly better than of ASTM 316L in lactic acid. Due to its molybdenum content, Sandvik 2RK65™ is less resistant to nitric acid than steels of the ASTM 304L and ASTM 310L types, which are commonly used in these environments.

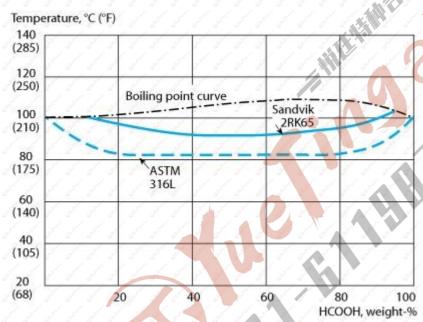


Figure 3. Isocorrosion diagram 0.1 mm/year (4mpy) ior 2RK65 and ASTM 316L in formic acid.

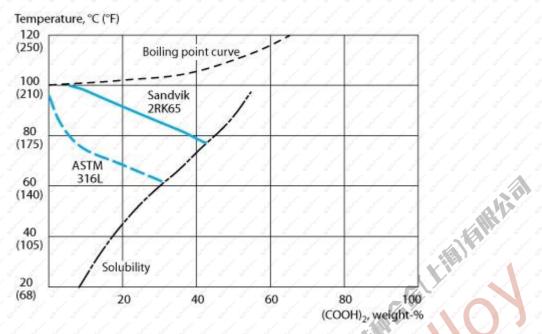


Figure 4. Isocorrosion diagram 0.1 mm/year (4mpy) ior 2RK65 and ASTM 316L in oxalic acid.

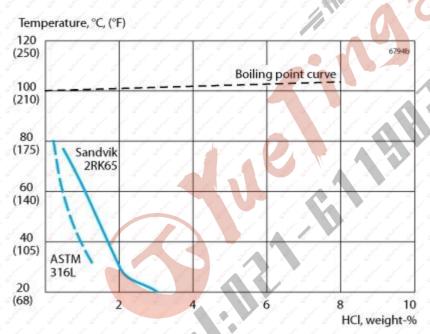


Figure 5. Isocorrosion diagram 0.1 mm/year (4 mpy) ior 2RK65 and AISI 316L in hydrochloric acid.

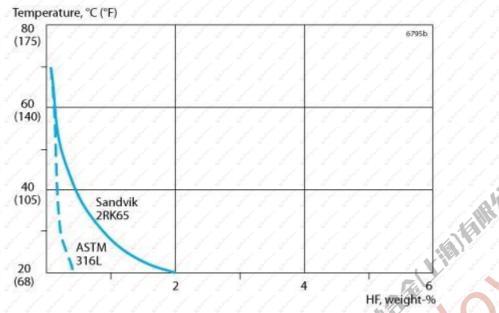


Figure 6. Isocorrosion diagram 0.1 mm/year (4mpy) ior 2RK65 and ASTM 316L in hydrofluoric acid.

High molybdenum content is an advantage in hydrochloric acid, and Sandvik 2RK65™, with its 4.5% Mo is consequently far more resistant than, for example, ASTM 316L. Sandvik 2RK65 is therefore suitable for use in chemical process solutions containing small amounts of hydrochloric acid. The isocorrosion diagram is presented in Figure 5. The risk of pitting should, however, be kept in mind. Also in hydrofluoric acid Sandvik 2RK65™ benefits from its high molybdenum content, although hydrofluoric acid is an even more aggressive acid compared to hydrochloric acid, see isocorrosion diagram in Figure 6.

Table 1. results of laboratory tests lasting 1+3+3 days in boiling mixtures of acetic and formic acid.

Acetic acid%	Formic aci <mark>d %</mark>	Corrosion rate	mpy	ASTM 316L	mpy	
Steeling Stationers Stationers Stationers	And	Sandvik 2RK65	Martiner Martiner Statement	Steelhelmin Steelhelmin Steelhelmin Steelhelmin	Stational Stational Stational	te Trees
Haller Statement Statement Statement Statement		mm/year	Station Stations Stations	mm/year	Strift of the Strift of the Strift of the Stript of the St	E tee Treatment
10 / /	10	0.09	3.6	0.35	14	Start trans
25" 34" 34" 34"	30 S S S	0.07	2.8	0.33	gar ^{ar} gar ^{ar} 13	Status
30	10	0.10	4.0	0.29	. 12	Status
50 States States States	10	0.10	4.0	0.27	a 11 a	Straffingual

Due to its high chromium and nickel contents, Sandvik 2RK65™ possesses much better resistance in sodium hydroxide than ASTM 304 and ASTM 316, see Figure 7.

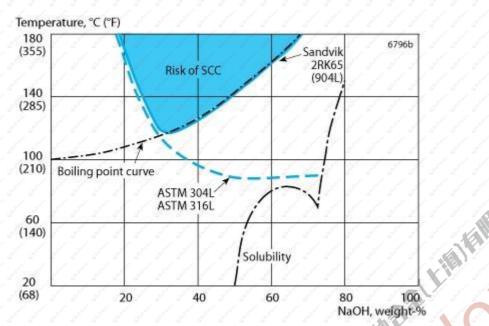


Figure 7. Isocorrosion diagram 0.1 mm/year (4mpy) ior 2RK65, 304L and AISI 316L in sodium hydroxide of chemical purity.

As can be seen, the risk of stress corrosion cracking (SCC) increases at high temperatures. This risk is enhanced if chlorides are present. The alloy Sanicro® 28 provides better resistance against stress corrosion cracking and also general corrosion than is the case for Sandvik 2RK65 ™.

Pitting corrosion

The high chromium and molybdenum contents of this steel make it very resistant to pitting. This has been verified by extensive practical experience of service involving chloride-bearing process solutions and seawater cooling.

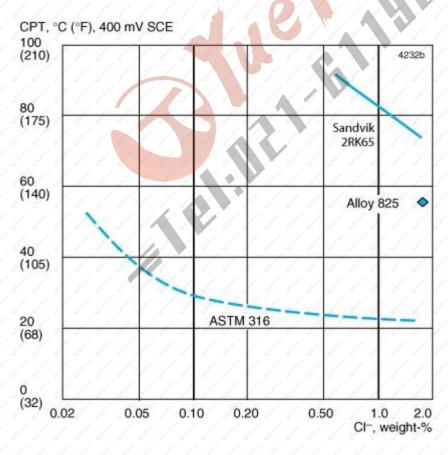


Figure 8. Mean values of critical pitting temperature (CPT) at 400 mV SCE and different Cl⁻ concentrations (NaCl solutions), pH ~ 6 (1.8%Cl⁻ corresponds to the chloride content of seawater).

As can be seen in Figure 8, the mean critical pitting temperature (CPT) for Sandvik $2RK65^{TM}$ is around $75^{\circ}C$ (165°F) at a potential of 400 mV SCE in a neutral solution (pH = 6) with the same chloride content as seawater. This value is $50^{\circ}C$ (120°F) higher than for ASTM 316 and $20^{\circ}C$ (68°F) higher than for Alloy 825 (21Cr42Ni3Mo).

Stress corrosion cracking (SCC)

Ordinary austenitic steels of the ASTM 304 and ASTM 316 types are susceptible to stress corrosion cracking (SCC) in chloride-bearing solutions at temperatures above about 60° C (140° F). At high temperatures, above about 100° C (212° F), chloride contents as low as in the ppm-range (10^{-4} %) are sufficient to cause stress corrosion cracking in these steels. A nickel content of 25% is sufficient to provide very good resistance under practical conditions.

Laboratory tests in calcium chloride confirm the superiority of Sandvik 2RK65[™] in resisting stress corrosion cracking compared to ASTM 304 and ASTM 316. As is shown by figure 9, the threshold stress (the stress necessary to induce fracture within the maximum testing time) is considerably higher for Sandvik 2RK65[™] than for ASTM 304 and ASTM 316. Sandvik 2RK65[™] is resistant up to at least 0.9 times the tensile strength.

Autoclave tests at different chloride contents and temperatures provide valuable data for material selection. Also this type of testing demonstrates the good SCC-resistance of Sandvik 2RK65™, far better than ASTM 304 and ASTM 316 types of steels, see Figure 10.

It is important to be aware of the fact that the residual stresses around a weld that has not been heat treated often equal the proof strength of the material. These stresses correspond to applied stress/tensile strength ratios of only 0.3-0.5, which is sufficient to exceed the threshold stress and thereby cause stress corrosion cracking in ASTM 304 and ASTM 316.

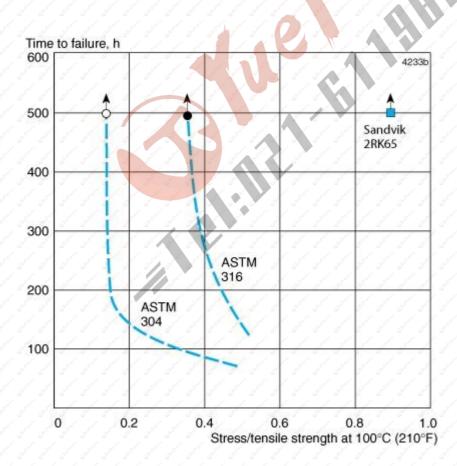


Figure 9. Results of stress corrosion cracking tests on different steel grades in 40% CaCl₂ at 100°C (210°F), pH = 6.5.

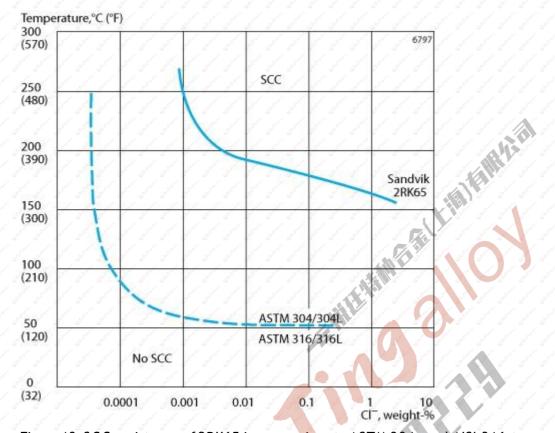


Figure 10. SCC resistance of 2RK65 in comparison to ASTM 304 and AISI 316 types of steels in neutral aerated chloride environments.

Crevice corrosion

Both laboratory tests and practical experience have shown that Sandvik 2RK65™ is substantially more resistant to crevice corrosion than ASTM 316L. This is illustrated in Table 2. Crevices should nevertheless be avoided as far as possible, especially in chloride-bearing solutions.

Table 2. Results of crevice corrosion tests in aerated stagnant NaCl solution (1.8% Cl-) pH = 6, test period 58 days. The area ratio between creviced and non-creviced surface on the specimen is 1/12.

Metric units

Grade	Initiated crevice Maximum depth, mm corrosion attacks, %											
	50°C	60°C	70°C	50°C	60°C	70°C						
Sandvik 2RK65	Station of Stationary Stationary Station	parent O transition Statement Statement	0 ,,,,,,,,,,,,,,,,,,,,,,,,,,,,,,,,,,,,,	Stationer Station Station	O standing standing standing	star O startage startage startage						
ASTM 316L	38/	21	Status Status Status	0.20	0.16	Tree Statement Statement Statement						

Imperial units

Grade	Initiated crevice corrosionattacks, %	Maximum depth, in.
Market Market Market Market Market Market Market Market	120°F 140°F 160°F	120 °F 140 °F 160 °F

Imperial units

Grade				Straffer Straffer	Initiated crevice corrosionattacks, %							Maximum depth, in.							Shalland	Str.		
Stroll	State State State State State State	Skeling	Gledies.	Shelin	120	°F	Straften	140°F	Staffee	Shaff	160)°F	Straffen.	120 °F	Staling	140 °F	Straffer	Staff	160	۰F	Straffing .	• مانی
Straff	Sandvik 2RK65	Shelm	Skeling	S. Kair	-3h ²	Shelin	Staffin	JO J	Skalin	Shell	0	Staffin	Stelland	Stratus Stratus	Steffer	0	Staff	Strift	0	State	Shiften .	٠ عان
Sites	ASTM 316L	Strafing	Steffer.	Steffe	38	Sterlies.	Status	21	Staffet.	Staff	-Status	Sitering	Staling.	0.008	S. Keef hee	0.006	Status.	Staff.	- Station	S. Feet Ind.	Station :	- 31°

HEAT TREATMENT

Solution annealing

The tubes are delivered in heat treated condition. If additional heat treatment is needed after further processing the following is recommended.

1080-1150°C (1975-2100°F), 5-30 minutes, rapid quenching in air or water.

WELDING

Sandvik 2RK65™ possesses good weldability. Welding should be undertaken without preheating. If welding is correctly performed, there is no need for subsequent heat treatment. The temperature between welding passes should not exceed 100°C (212∘F). Suitable methods of fusion welding are manual metal-arc welding with covered electrodes and gas-shielded arc welding, especially the TIG and MIG methods.

Since the material is intended for use under severe corrosion conditions, welding must be carried out with care and a thorough cleaning must be performed after welding to ensure that the weld metal and the heat-affected zone will have corrosion properties close to those of the parent metal.

Welding should be undertaken with low heat input, maximum 1.0 kJ/mm. Furthermore, the diameter of electrodes used in manual metal-arc welding should be max. 2.5 mm (3/32 in.) for stock thicknesses up to 6 mm (1/4 in.) and max. 3.25 mm (1/8 in.) for heavier stock gauges. A stringer bead welding technique is recommended.

Like all austenitic stainless steels, Sandvik 2RK65 has low thermal conductivity and high thermal expansion, so welding must be carefully planned in advance to ensure that distortion of the welded joint can be kept under control. If, despite such precautions, it is believed that residual stresses might impair the functioning of the structure, it is recommended that the entire structure will be solution annealed, see under 'Heat treatment'.

Welding of fully austenitic steels often entails the risk of hot-cracking in the weld metal, particularly if the weldment is under constraint. Sandvik 2RK65, however, possesses very high purity, which reduces the risk of such cracking.

We recommend Sandvik 20.25.5.LCu wire as a filler metal for gas-shielded arc welding. Sandvik 20.25.5.LCuR covered electrodes are recommended for manual metal-arc welding. Wire Sandvik 27.31.4.LCu or covered electrodes Sandvik 27.31.4.LCuR can be used to advantage in applications where particularly good pitting resistance is required in the weld metal. When Sandvik $2RK65^{\,\text{TM}}$ is welded to carbon steel, filler metals of nickel alloys can also be used.

BENDING

The good ductility of Sandvik 2RK65™ permits bending in the cold state to the smallest bending radii attainable with modern methods and machines. Annealing is not necessary after cold bending. If, however, the tubes have been heavily cold-worked and are to be used under conditions where stress corrosion cracking (SCC) is liable to occur, solution annealing is recommended (see under 'Heat treatment').

For pressure vessel applications in Germany, heat treatment may be required after cold deformation in accordance with VdTÜV-Wb 421. Heat treatment should be carried out by solution annealing.

APPLICATIONS

Typical applications for Sandvik $2RK65^{\,\text{TM}}$ are found in oil refineries and within the chemical and petrochemical industry. Sandvik $2RK65^{\,\text{TM}}$ is also used within the pulp and paper industry, the mineral and metallurgical industry, the food industry, in seawater cooling and in many other fields.

The grade is an excellent alternative to standard austenitic stainless steels in heat exchangers using high-temperature water with chloride contamination.

Disclaimer: Recommendations are for guidance only, and the suitability of a material for a specific application can be confirmed only when we know the actual service conditions. Continuous development may necessitate changes in technical data without notice. This datasheet is only valid for Sandvik materials.



